

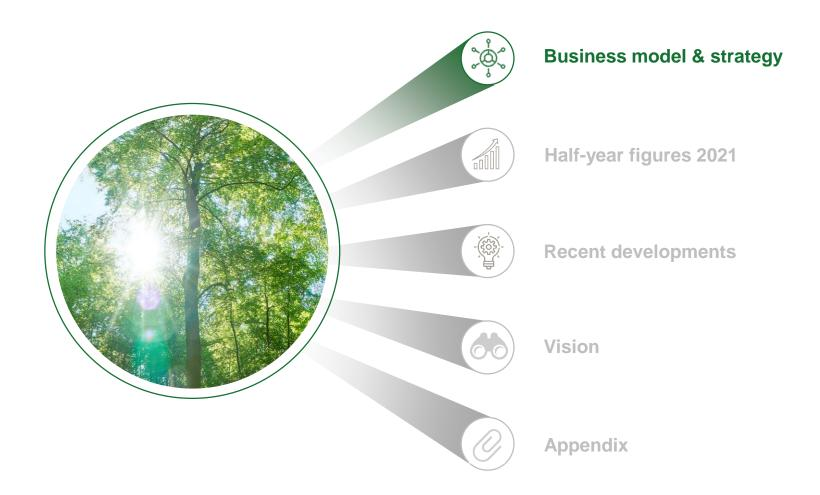
-Ecological material for technological applications-



Company Presentation

Delignit AG

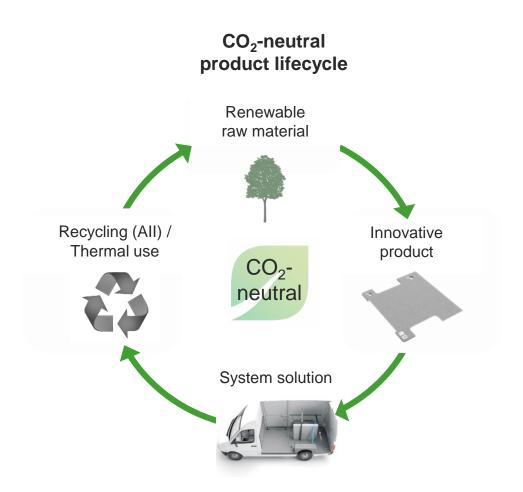






Sustainability and innovation have been part of Delignit's DNA since 1799

PRODUCT LIFECYCLE / CERTIFICATIONS







Delignit key end-markets are underpinned by strong and sustainable growth drivers

BUSINESS UNITS/ GROWTH DRIVERS

Key growth drivers



Growing e-commerce drives demand for light commercial vehicles (LCV)



E-Mobility trend in LCV market drives **demand for ecological lightweight system solutions**



Rising demand for flexible independent travelling



Automotive









Continued urbanization and government funding drive demand for railway industry



Retailers investments in increasing offerings and service levels drive warehousing and distribution market



Technological Applications







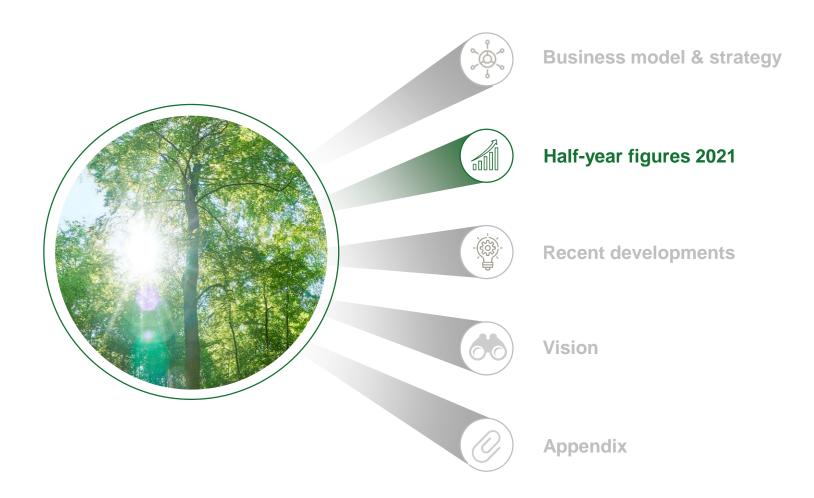


Delignit growth strategy is based on technology leadership in attractive niches

ELEMENTS OF DELIGNIT GROWTH STRATEGY





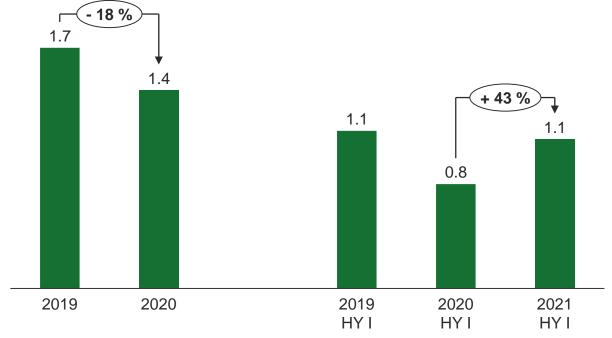




European LCV registrations returned to pre-crisis level

REGISTRATION FIGURES LCV* IN EUROPE

Registration figures LCV** in million units



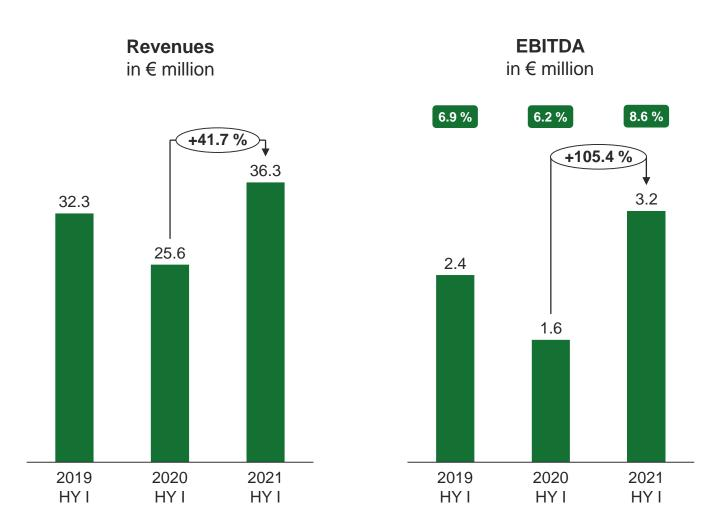
- *LCV: Light Commercial Vehicle; European registrations
- **Source: ACEA

- COVID-19 led to significant drop in EU LCV registrations and OEM shutdowns in 2020
- LCV registrations have seen recovery witnessed by yoy registration and even returned to pre-crisis level in first half of 2021



Delignit achieves record-level revenues and substantial profitability increase in HY I

HALF-YEAR FIGURES 2021 / FINANCIAL EFFECTS



Financial effects in HY I 2021

Strong call-off figures in LCV business

High call-off figures from major OEMs in light commercial vehicle (LCV) core business

Positive development of caravan business

Positive growth of series production of interior components for new caravan model coupled with continuous cost management

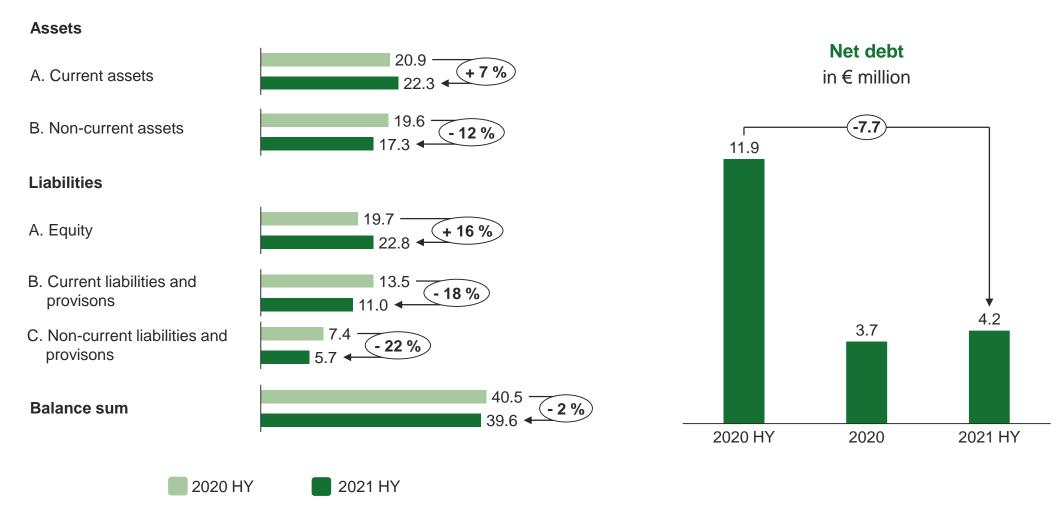
Financial impacts due to shortages of electronic components

Spontaneous plant closures at various OEMs caused corresponding production disruptions which lead to major efficiency losses

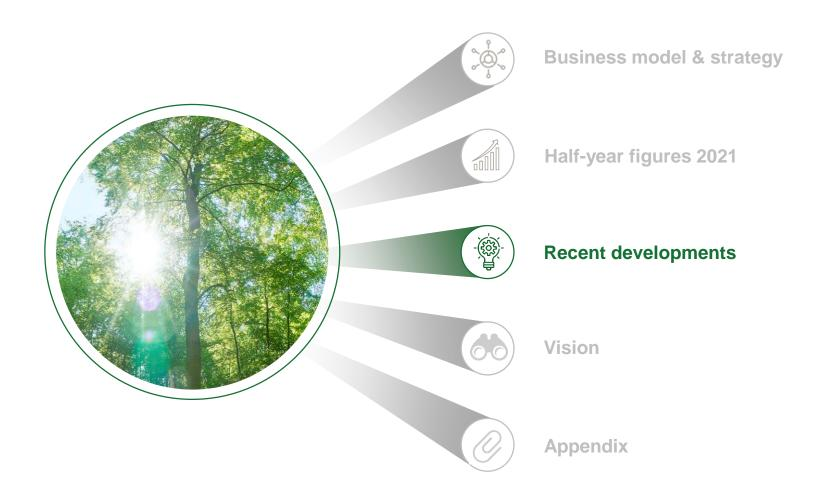


Solid balance sheet and stable liquidity ensures sufficient financial basis to continue expansion and growth

IFRS CONSOLIDATED BALANCE SHEET AS OF 30.06. IN € MILLION / NET DEBT IN € MILLION









Delignit further expands production capacity for serial order of motor caravans

MOTOR CARAVAN REGISTRATIONS IN THOUSAND UNITS / ORDER EXTENSION

Order extension for motor caravan serial contract



Volume increase for serial order of motor caravan

Rising end market demand leads to increased call-off volumes for interior equipment components



Increased demand results in revenue contribution

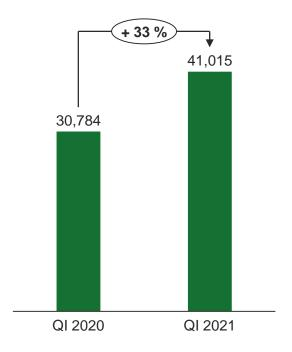
Revenue increase by a single-digit million euro amount per year from 2022 onwards leads to additional revenue of more than € 20 million over the complete contract term



Further expansion of production capacity

Production plant for the motor caravan business will be expanded by the end of Q1 2022

Motor Caravan registrations Europe



Source: European Caravan Federation



Delignit expanded serial delivery contract for a new eLCV model by ~10 m over lifetime

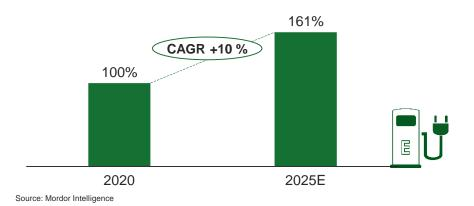
OVERVIEW NEW SERIAL CONTRACT IN eLCV SEGMENT/ eLCV REGISTRATIONS & MARKET SHARES

Order summary

- Innovative system floor solution (composite construction) for new pure-play eLCV model
- Innovative composite material, based on sustainable raw materials combined with light-weight honeycomb substructure
- Expanded order with additional components leads to cumulated revenue potential of more than € 34 m over total order lifetime, up from € 23 m in original order
- Series production from 2022 to 2032



eLCV registrations / market shares





Source: IDTechEx Electric Light Commercial Vehicles 2020-2030



Current shortages and price increases of raw materials also affect the Delignit group

INTERNATIONAL RAW MATERIAL DEVELOPMENT

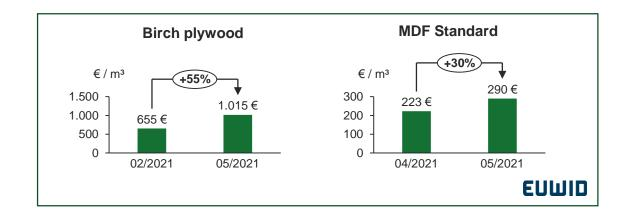
Raw material price developments

Sharp price increases for building materials in 2021

Higher demand during coronavirus crisis and bottlenecks in delivery of raw materials drive sharp price increases in May 2021

Trend towards timber as building material: proportion of 23% in single-family and two-family houses, timber prevails in prefabricated construction (88%) in 2020





Impact on the Delignit group

Almost all material groups of Delignit's product portfolio are affected by price increases

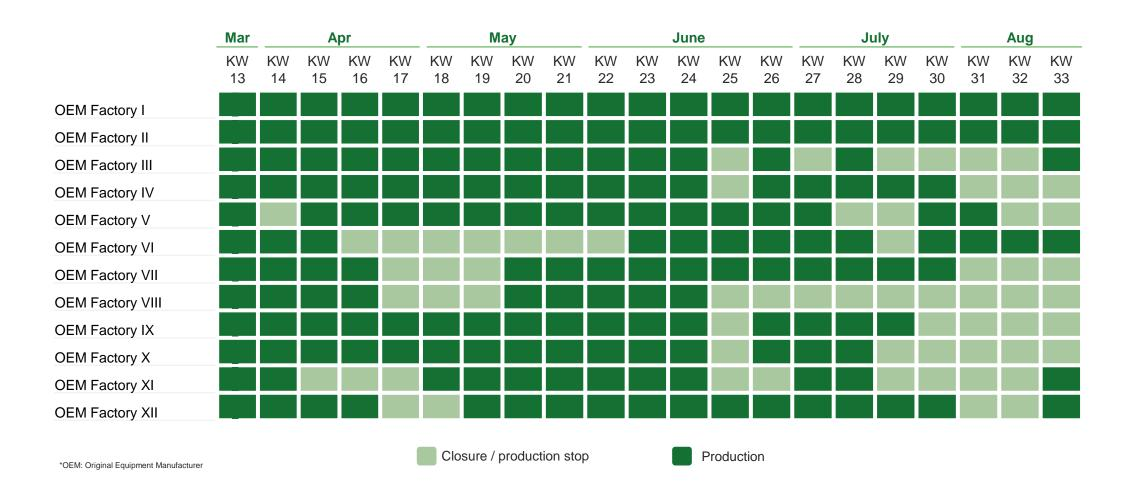
Pass-through clauses in contracts enable passthrough to customers – yet with time delays

Long-term procurement strategy has prevented any production stops due to supply constraints

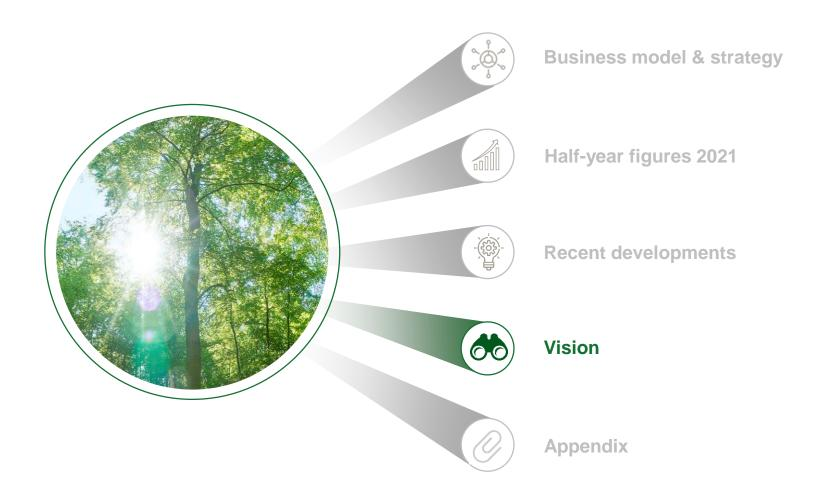


Global shortages of electronic components cause disruptions to OEM customer's production

CLOSURE / INTERRUPTION OF PRODUCTION PLANTS OEM*-CUSTOMER 2021



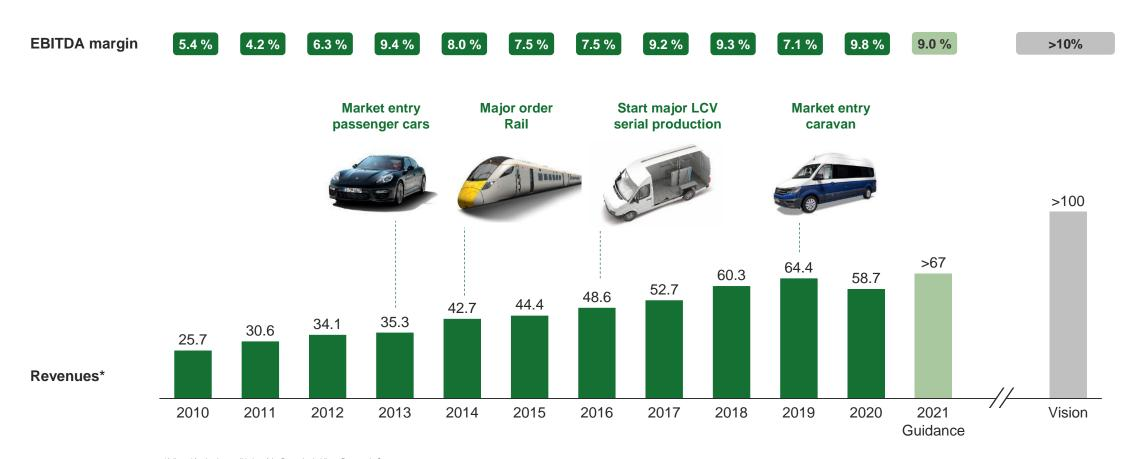






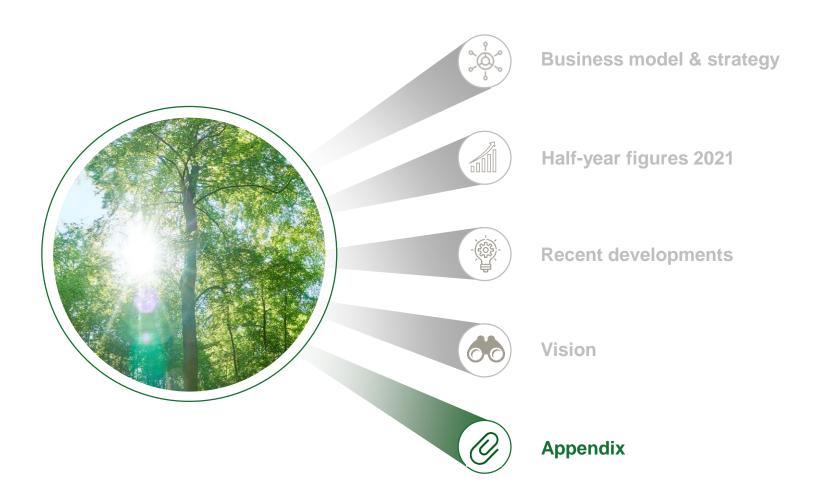
Successful market entries provided the basis for sustainable growth

GROUP REVENUES AND EBITDA MARGIN 2010 - 2020 / GUIDANCE / VISION



^{*}Adjusted for the deconsolidation of the Romanian holdings; Revenue in $\ensuremath{\in}$ m







Delignit at a glance

ENDMARKETS/ KEY FIGURES

Market leader for technological system solutions based on sustainable raw materials

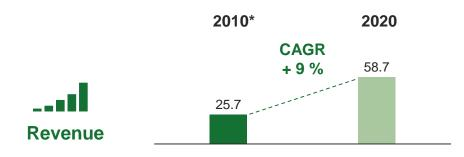
System and development partner for the automotive & railway industries

Excellent visibility on growth thanks to strong order backlog

Automotive



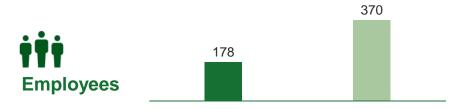




Technological Applications





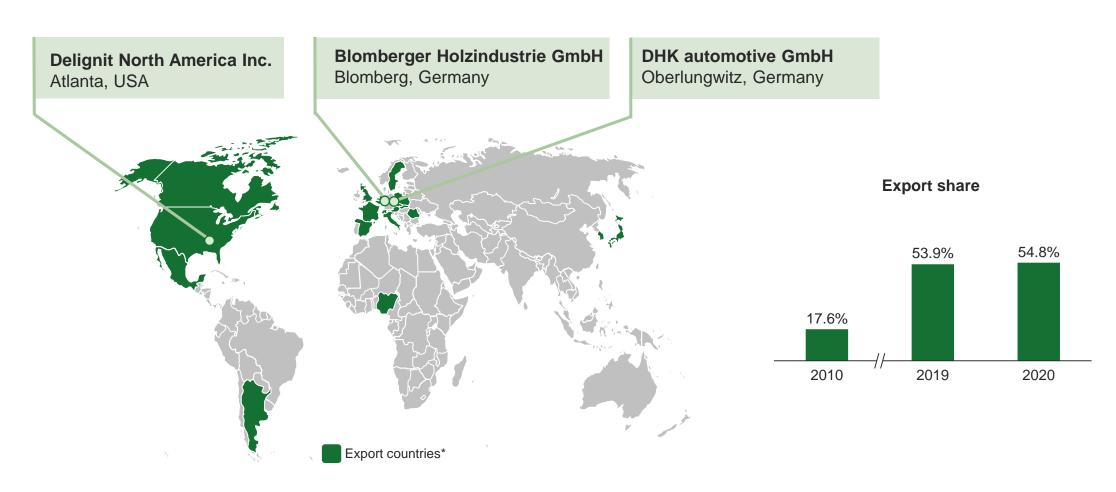


*Adjusted for the deconsolidation of the Romanian holdings; Revenue in € m



Delignit intends to focus on further growth opportunities through geographic expansion

GEOGRAPHIC FOOTPRINT OF DELIGNIT GROUP / EXPORT SHARE IN %



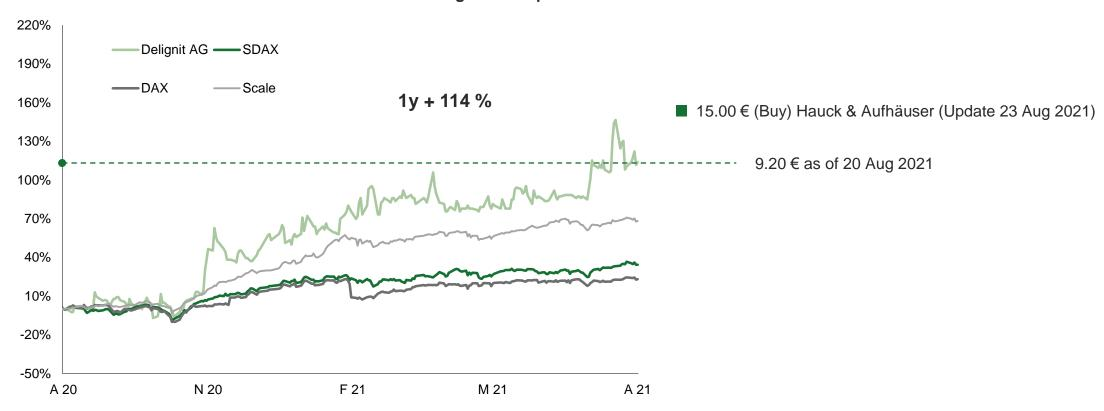
^{*}Top 20 as of 31.12.2020



The Delignit share recovered after the drop due to the COVID-19 pandemic

DELIGNIT SHARE / RESEARCH

Delignit share price* / Research



*20 Aug 2020 - 20 Aug 2021



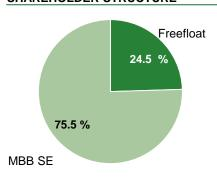
FACTSHEET

COMPANY

Under the Delignit brand name, the Delignit AG develop, manufacture and sell ecological materials and system solutions from renewable natural resources. In its capacity as a development, project, and serial provider for such technology sectors as the automotive and railway industry, the Delignit Group focuses its activities on developing and executing technological and customized applications based largely on beechwood. The company was founded over 200 years ago and is listed in the Scale segment of the Frankfurt's Stock Exchange

MANAGEMENT BOARD	SUPERVISORY BOARD	FULLY-CONSOLIDATED COMPAN	IES (share)
Markus Büscher (CEO) Thorsten Duray (CSO)	Gert-Maria Freimuth (chairman) Anton Breitkopf (deputy chairman) Dr. Christof Nesemeier	Blomberger Holzindustrie DHK automotive Delignit North America Delignit Immobiliengesellschaft	(100 %) (100 %) (100 %) (100 %)

SHAREHOLDER STRUCTURE



FIGURES (in € thousand)	2010*	2011	2012	2013	2014	2015	2016	2017	2018	2019	2020
Revenue	25,651	30,628	34,140	35,299	42,718	44,402	48,565	52,683	60,273	64,360	58,693
EBITDA	1,383	2,077	3,079	3,468	3,517	3,455	3,722	4,865	5,639	4,817	5,619
EBIT	621	1,285	2,217	2,448	2,037	1,964	2,360	3,132	4,024	2,328	3,030
Consolidated results	388	725	1,249	1,731	1,031	1,107	1,448	1,928	2,572	1,399	2,083
Operating cash flow	1,081	2,704	2,151	1,964	786	1,594	1,831	3,390	-245	5,864	6,264
EPS in €	0,05	0,09	0,15	0,21	0,13	0,14	0,18	0,24	0,31	0,17	0,25
Balance sum	21,975	22,497	21,365	25,975	26,747	29,574	32,471	32,548	38,325	40,149	37,850
Equity	9,052	9,768	10,506	11,952	12,673	13,677	14,777	16,508	18,646	19,602	21,671
Equity ratio	41.2%	43.4%	49.2%	46.0%	47.4%	46.2%	45.5%	50.7%	48.7	48.8	57.3
Net Debt (-) / Net Cash (+)	- 4,039	- 1,858	- 712	- 1,887	- 2,356	- 2,402	- 4,457	- 4,038	- 7,824	-9,576	-3.7
Employees	178	202	213	258	268	294	318	330	361	390	370

CONTACT

Delignit AG Königswinkel 2 – 6 D-32825 Blomberg

Tel.+49 (0) 5235 - 966-100 Fax +49 (0) 5235 - 966-105 Email: info@delignit.com

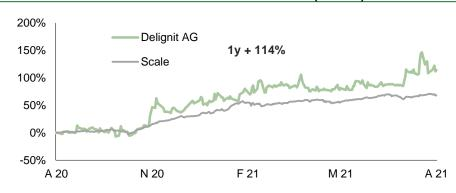
BASIC SHARE DATA

ISIN DE000A0MZ4BO Class of shares Ordinary share Reuters code DLX Scale Admission segment Number of shares 8,193,000

FINANCIAL CALENDER

15 Jun 2021	Annual General Meeting 202
20 Aug 2021	Half-year report 2021
23 Aug 2021	H&A Research
25 Aug 2021	Hamburger Investorentag
2224 Nov 2021	Deutsches Eigenkapitalforum
31 Dec 2021	End of fiscal year 2021

SHARE PRICE PERFORMANCE** (1 YEAR)



^{*} Adjusted for the deconsolidation of the Romanian holdings ** 20 August 2020 – 20 August 2021



DISCLAIMER

This publication does not constitute an offer for sale or a request to purchase Delignit AG securities.

By accessing this document you agree to abide by the limitations set out hereafter. The information contained in this document relating to Delignit AG ("Delignit" or the "Company") may not be redistributed, reproduced, published, or passed on to any other person and must not be relied upon for any purpose as it is given without any guarantee.

This document is being presented solely for informational purposes and should not be treated as giving investment advice. It is not, and is not intended to be, a prospectus, is not, and should not be construed as, an offer to sell or the solicitation of an offer to buy any securities, and should not be used as the basis of an evaluation of the Company and investors should not subscribe for or purchase any shares or other securities in the Company on the basis of or in reliance on the information in this document.

If the information in this document expresses forecasts, estimates, opinions or expectations, or forward-looking statements are made, these statements can be related to known and unknown risks and uncertainties. Therefore, the actual results and developments can differ greatly from the expectations and assumptions expressed here. No one undertakes to publicly update or revise any such forward-looking statement in light of developments which differ from those anticipated.

As far as information is contained in this document that is based on statements by third parties, we advise you that no representation or warranty, express or implied, is made as to, and no reliance should be placed on, the fairness, accuracy, completeness or correctness of this information or any other information or opinions contained herein, for any purpose whatsoever.

Neither the Company nor any of their respective officers, employees or affiliates nor any other person shall assume or accept any responsibility, obligation or liability whatsoever (in negligence or otherwise) for any loss howsoever arising from any use of this document or the statements contained herein In providing this document, neither Delignit nor its respective agents undertake any obligation to provide the recipient with access to any additional information or to update this document or any information or to correct any inaccuracies in any such information.

As far as measures are being used in this document which are not measurements of financial performance defined under IFRS, these should neither be viewed in isolation nor considered as an alternative of the Company's financial position, results of operations or liquidity as presented in accordance with IFRS in its Consolidated Financial Statements. Other companies that report or describe similarly titled financial measures may calculate them differently.

Due to rounding, numbers presented throughout this document may not add up precisely to the totals provided, percentages may not precisely reflect the absolute figures and percentages may not precisely add up to 100%.

In case of any questions in relation to this document, please contact:

Delignit AG Königswinkel 2 - 6 D-32825 Blomberg Tel.+49 (0) 5235 - 966-100 Fax +49 (0) 5235 - 966-105 Email: info@delignit.com